Edge Bar

Edge Bar 3 et 6

Domino Sign Edge Bar is the solution for the lighting of double sided boxes with tensioned fabric or PMMA.

The intensity of the luminous flux and the narrow lighting angle offered by the diffusion lenses, allows a homogeneous and powerful lighting by positioning the Domino Sign Edge Bar at the periphery.

CREE⊕

- → Double-sided box from 9 to 25 cm deep
- → Peripheral lighting
- → Light brush angle
- → 6° x 90°
- → 4 year warranty







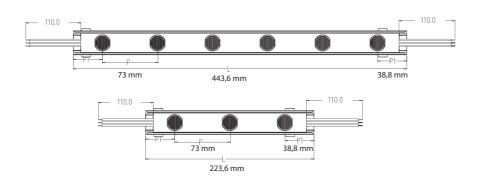


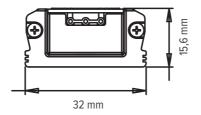


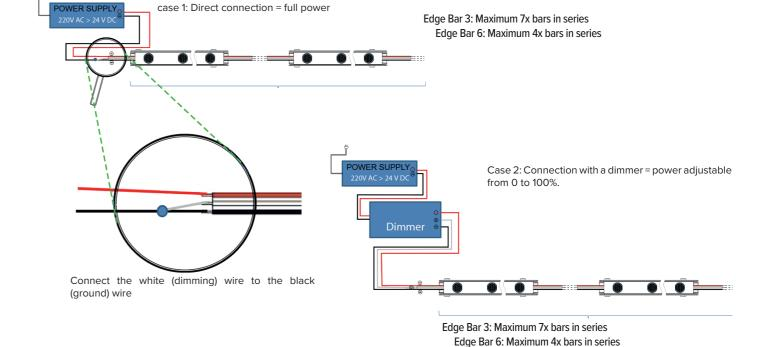




Edge Bər	Edge Bar 3 White 6500 K	Edge Bar 6 White 6500 K
Luminous flux (lm/ bar)	610	1200
Power consumption(w/ bar)	7,92	15,02
Animation	yes	
Dimmer	yes	







Packaging - Warranty

Packaging: 1 bar bag with 2 clips

Warranty: 4 years for 8 to 10 hours use per day





